2019 REGISTERED NURSE

OHIO WORKFORCE DATA SUMMARY REPORT

Ohio Board of Nursing 17 S. High Street, Suite 660 Columbus, Ohio 43215-3466

TABLE OF CONTENTS

Introduction	2
Demographic Information	3
Age Distribution	3
Race / Ethnicity	4
Gender	4
Armed Forces	5
Board Service / Leadership [*]	5
Nursing Education	6
Initial Nursing Education	6
Baccalaureate or Higher Level of Education Achieved	6
Plans to Obtain a BSN	7
Reasons for Not Obtaining a BSN	7
Nursing Employment	8
Employment & Licensure Breakdown	8
Changed Employer in the Last Year	8
Nursing Employment Type	9
Concurrent Paid Nursing Positions	9
Hours Worked Per Week	9
Weeks Worked Last Year	9
Unemployed Nurses	10
Reasons for Unemployment	10
Practice Setting, Position Title, Practice Area	11
Primary Practice Setting	11
Primary Position Title	12
Primary Practice Area	13

2019 REGISTERED NURSE OHIO WORKFORCE DATA SUMMARY REPORT

Introduction

The mission of the Ohio Board of Nursing is to actively safeguard the health of the public through the effective regulation of nursing care. The Board's top priorities are to efficiently license the nursing workforce and remove dangerous practitioners from practice in a timely manner to protect Ohio patients. The Board regulates over 300,000 licenses and certificates, an increase from 223,000 in 2009.

Background

The Institute of Medicine (IOM) report, "The Future of Nursing: Leading Change, Advancing Health," identifies data collection as a vital component for health care planning and policymaking. The Board is pleased that this data is used for health care planning and to grow Ohio's health care workforce.

Data Collection and Reporting

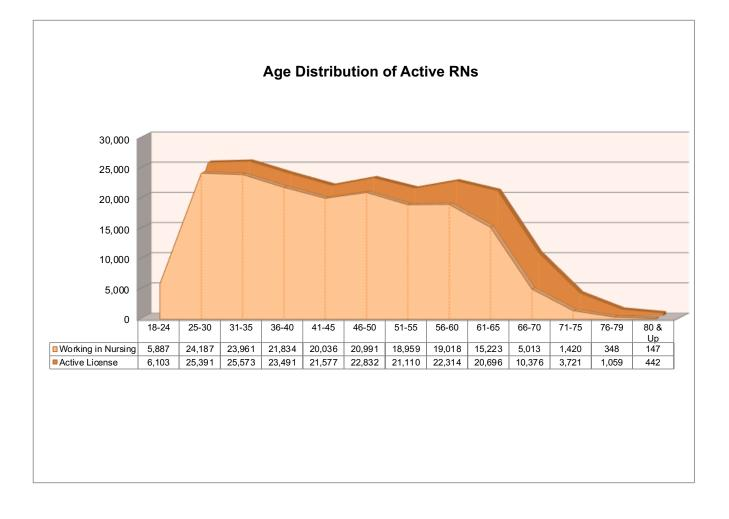
The data questions are based on the nursing Minimum Data Set (Colleagues in Caring Project), core data questions developed by the HRSA National Center for Health Workforce Analysis, and the joint surveys conducted by the National Forum of State Nursing Workforce Centers and the National Council of State Boards of Nursing (NCSBN).

This report provides a general summary of the RN data collected by the Board during the 2019 RN renewal period. Because APRNs must be licensed as RNs, this report includes data reported by those RNs who are also certified as APRNs. There is a separate summary report that provides the same data for APRNs only.

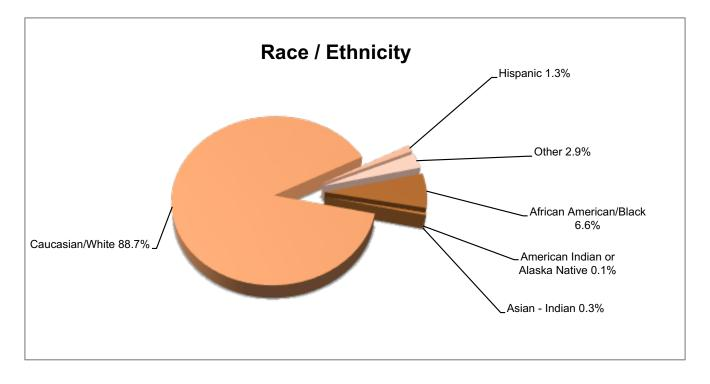
- RN workforce data collected from July to October 31, 2019
- 204,685 RNs completed the workforce questions, and have an active license

The Board is pleased to provide this report and make the raw data available to all interested parties to assist with the workforce planning initiatives of government and private industry.

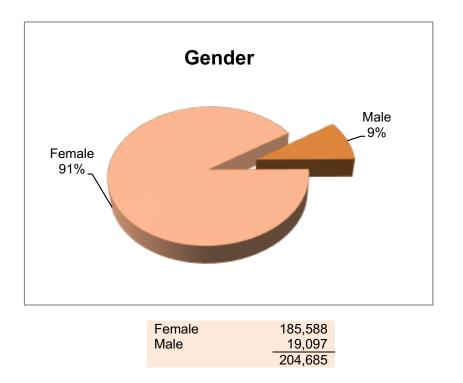
DEMOGRAPHIC INFORMATION

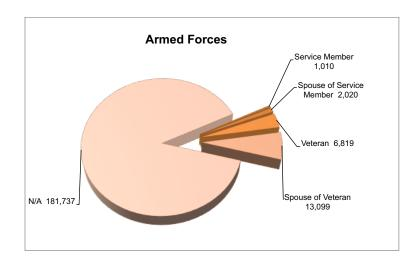


- > 71% (146,077) of RNs with an active license are between the ages of 18 and 55 years
 - 93% (135,855) of these RNs identified that they are currently employed in nursing
- > 29% (58,608) of RNs with an active license are over age 55
 - 70% (41,169) of these RNs identified that they are currently employed in nursing

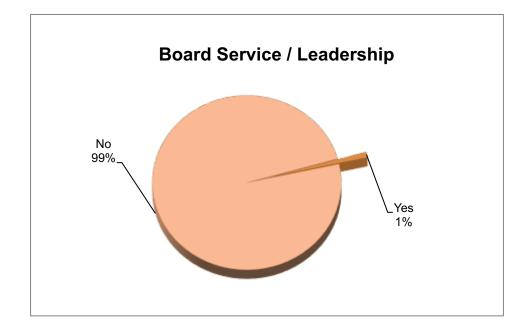


- 88.7% reported their race/ethnicity as White/Caucasian; the next highest percentage was 6.6% who reported their race/ethnicity as African American/Black
- > 91% (185,588) are female; 9% (19,097) are male

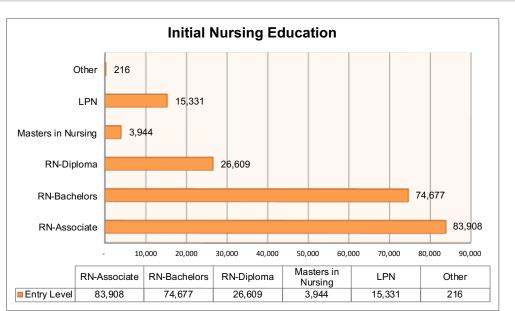




- > 11% (22,948) reported an association with U.S. Armed Forces
 - 87% (19,918) of this group are either veterans or spouses of veterans

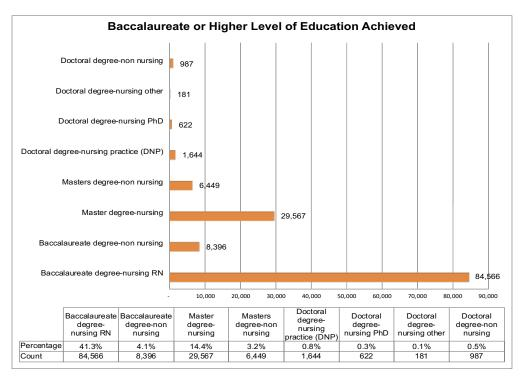


> Approximately 1% (2,030) indicated that they serve on a board that influences health care policy

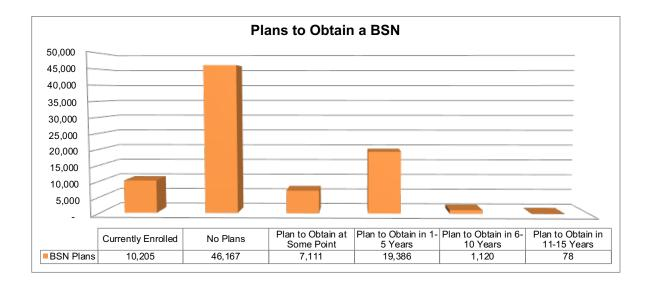


NURSING EDUCATION

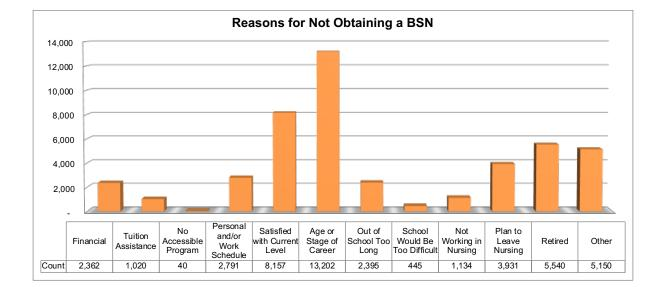
- Associate degree in nursing – 41% (83,908)
- Baccalaureate degree in nursing – 37% (74,677)
- Master's in Nursing degree – 2% (3,944)
- Diploma program in nursing – 13% (26,609)
- Practical nursing education program – 7% (15,331)



- > Baccalaureate or higher degree in nursing <u>or</u> non-nursing 65% (132,412)
- > Higher levels of nursing education breakdown
 - 64% (84,566) Baccalaureate degree in nursing
 - 22% (29,567) Master's degree in nursing
 - 2% (2,447) PhD, DNP, or other Doctoral degree in nursing



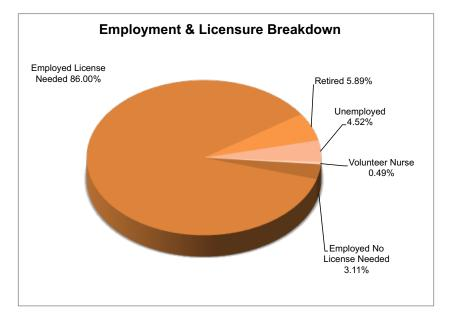
- For this question, 84,067 responded as follows
 - Currently enrolled to obtain a BSN 12% (10,205)
 - Plan to obtain a BSN or higher degree in nursing 33% (27,695)
 - No plans to obtain a BSN or higher nursing degree 55% (46,167)



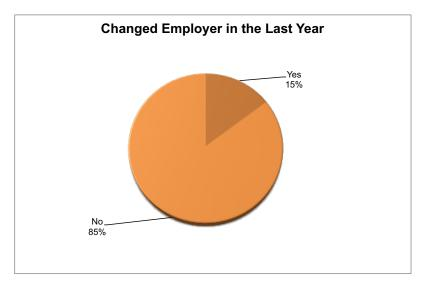
> For this question, 46,167 provided the following reasons for not obtaining a BSN

- Age or Stage in Career 29% (13,202)
- Satisfied with current level of practice 18% (8,157)
- Financial barriers / tuition assistance 7% (3,382)
- Personal and/or work schedules 6% (2,791)
- Plan to leave nursing; retired; not working in nursing 23% (10,605)
- Out of school too long; too difficult 6% (2,840)
- Other, and no accessible program 11% (5,190)

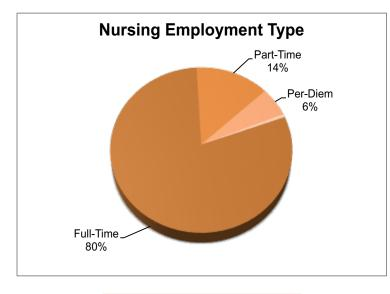
NURSING EMPLOYMENT



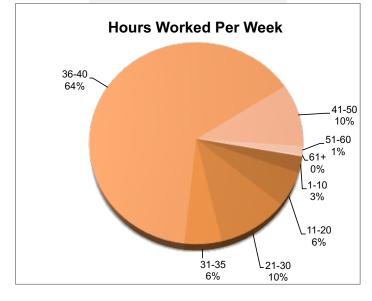
- > 86% (176,025) are employed in a position where a nursing license is required
 - 80% work full-time; 14% work part-time; 6% work on a per-diem basis
 - 89% work in one position; 9% work in two positions; and 2% work in three or more positions
 - 5% work 31-35 hours per week; 64% work 36-40 hours per week; 10% work 41-50 hours per week; 10% work 21-30 hours per week
 - 68% worked 50-52 weeks last year; 16% worked 43-49 weeks last year; 16% worked less than
 43 weeks last year



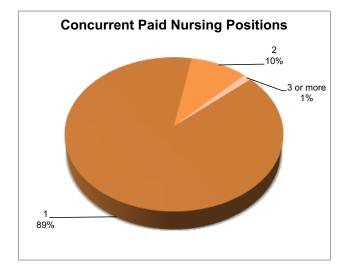
> 15% indicated that they had changed employers in the past year



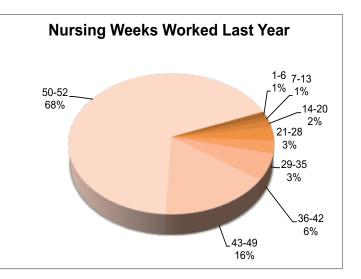
Full-Time	141,046	
Part-Time	24,689	
Per-Diem	10,162	
Other	128	
	176,025	



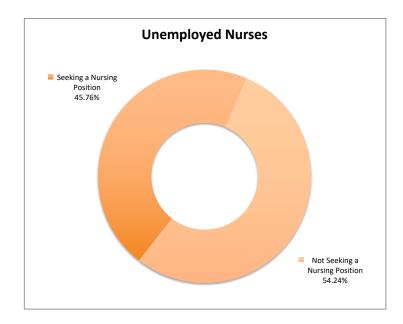
1-10	4,547	
11-20	9,802	
21-30	18,249	
31-35	9,486	
36-40	113,160	
41-50	17,881	
51-60	2,397	
61+	503	
	176,025	



1	157,112
2	16,509
3 or more	2,404
	176,025

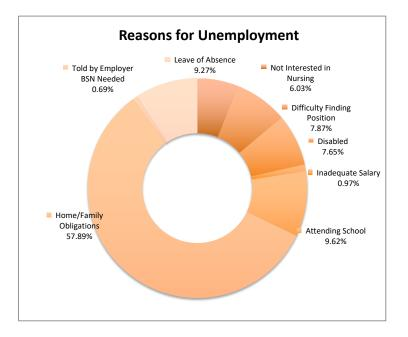


1-6	2,197
7-13	1,785
14-20	2,559
21-28	5,596
29-35	5,308
36-42	10,619
43-49	28,136
50-52	119,825
	176,025



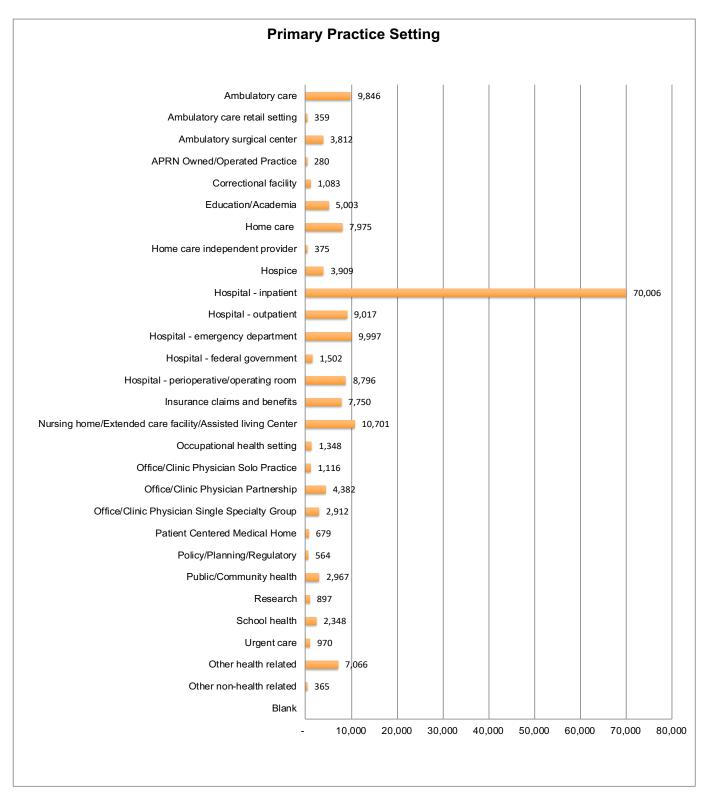
Seeking a Nursing Position	4,229
Not Seeking a Nursing Position	5,012
	9,241

> Of the 9,241 RNs who are unemployed, 46% (4,229) are seeking nursing employment



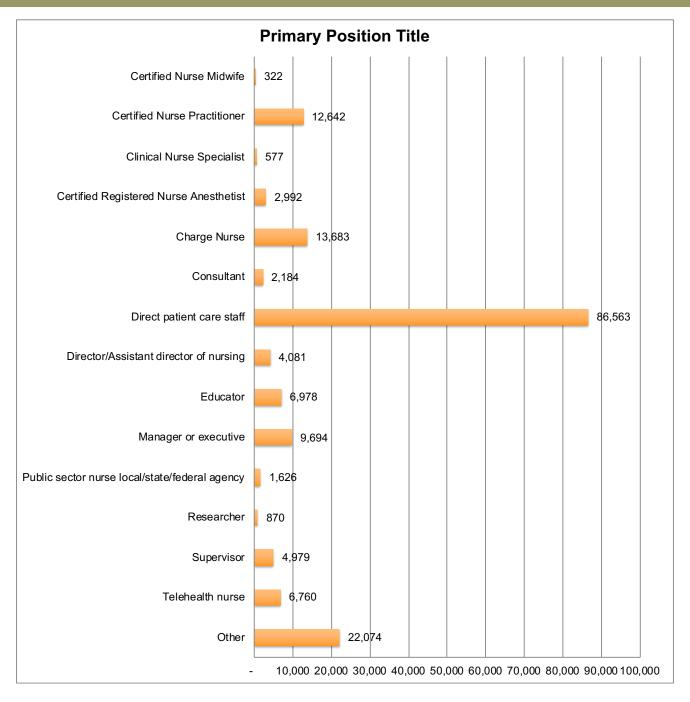
Not Interested in Nursing	557
Difficulty Finding Position	727
Disabled	707
Inadequate Salary	90
Leave of Absence	857
Attending School	889
Home/Family Obligations	5,350
Told by Employer BSN Needed	64
	9,241

- > Primary reasons reported for unemployment
 - Home and family obligations 58% (5,350)
 - Difficulty finding a position 8% (727)
 - Not interested in a nursing position 6% (557)
 - Attending School 10% (889)



PRACTICE SETTING, POSITION TITLE, PRACTICE AREA

> Of the 176,025 who reported working in nursing, 56% (99,318) work in the hospital setting



- > Of the 176,025 who reported working in nursing, 49% (86,563) work as direct patient care staff
- > Those selecting advanced practice registered nursing as their primary position were
 - Certified Nurse Midwifes < 1% (322)
 - Certified Nurse Practitioners 7% (12,642)
 - Clinical Nurse Specialists < 1% (577)
 - Certified Registered Nurse Anesthetists 2% (2,992)

